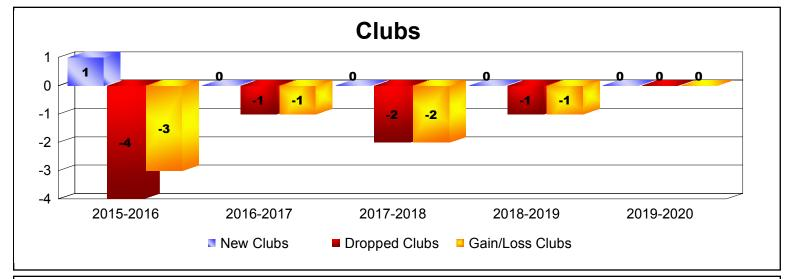
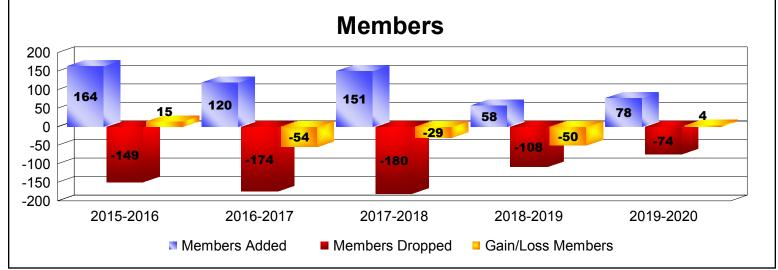
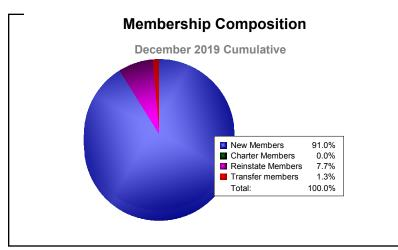
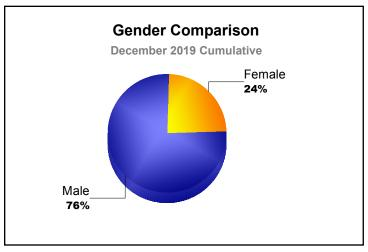
District 26 M1 As of December 2019 Cumulative

Year	New Clubs	Dropped Clubs	Gain/ Loss Clubs	New Members	Charter Members	Reinstate Members	Transfer Members	Total Member Added	Total Members Dropped	Gain/ Loss Members
2015-2016	1	-4	-3	135	21	7	1	164	-149	15
2016-2017	0	-1	-1	110	0	8	2	120	-174	-54
2017-2018	0	-2	-2	136	0	10	5	151	-180	-29
2018-2019	0	-1	-1	48	0	8	2	58	-108	-50
2019-2020	0	0	0	71	0	6	1	78	-74	4
Average	0	-2	-1	100	4	8	2	114	-137	-23









MBR0065 Page 1 of 1 1/6/2020 4:33:54AM